

NATIONAL NON-DOMESTIC RATES RETURN 1 NNDR1 2014-15

Please e-mail to : nndr.statistics@communities.gsi.gov.uk

Please enter your details after checking that you have selected the correct authority name

Please check the figures shown in cells with a blue border and enter your own figures if you disagree with those suggested.

Forms should be returned to the Department for Communities and Local Government by Friday 31 January 2014

All figures should be shown in whole £

Please remember that a copy of this form, certified by your Section 151 officer should also be sent to the Department for **Communities and Local Government**

The certified copy should be sent to Dennis Herbert, Department for Communities and Local Government, LGF-DCAA, Zone 5/J6, Eland House, Bressenden Place, London, SW1E 5DU

These instructions highlight the special features of the electronic form and should be read in conjunction with the **Guidance Notes and Validation Checks**

Completing the form

- 1. The form can be set up for each individual local authority by selecting the appropriate authority name from the list. The example shows the local authority ZZZZ. Once a local authority name is selected the spreadsheet will automatically complete the data for the white cells with a blue border.

2. There are thre	ee different type of input cells:
	* White, Black Border - these are blank for new data - Please ensure <u>all</u> white cells are filled before submitting the form
	* White background, green border - These cells are information cells and have the appropriate formula in them. There should be <u>no need</u> to overwrite these cells but please check that you are happy with the calculation.
	* White background, blue border - actual data entered by the Department for Communities and Local Government into these cells. However they are unprotected so should you need to insert figures you may do so. However if you do, please let us know why this

Checking the Validation Sheet

3. Once both the main form and the supplementary form have been completed go to the validation sheets and check if any of the data require any further explanation. The data are compared with the NNDR1 for 2013-14 and if the change in number or percentage terms is higher or lower than we would normally expect the difference will appear in the blue box and you will be asked to provide an explanation for the change in the box provided.

For further details on the types of checks we do see the NNDR1 Validation Checks 2014-15 paper.

- 4. When the data have been checked and verified please email the complete file to nndr.statistics@communities.gsi.gov.uk
- 5. Print a copy of the form for signing by your Chief Financial / Section 151 Officer. The form can be printed by using the defined print area.

The signed copy should be forwarded to Dennis Herbert, Department for Communities and Local Government, LGF-DCAA, Zone 5/J6, Eland House, Bressenden Place, London, SW1E 5DU. Alternatively, we will also accept either a faxed copy of the completed form (fax number 0303 444 3294) or scanned versions of the signed form in .pdf format. NB We require just one copy of a signed form.

- 6. A copy of the form should also be sent to your NNDR contact at all your major precepting authorities.
- 7. If you experience any problems using the form please email nndr.statistics@communities.gsi.gov.uk

NATIONAL NON-DOMESTIC RATES RETURN - NNDR1

2014-15

Please e-mail to: nndr.statistics@communities.gsi.gov.uk by no later than 31 January 2014.
In addition, a certified copy of the form should be returned by no later than 31 January 2014 to
Dennis Herbert, Department for Communities and Local Government, Zone 5/J6 Eland House, Bressenden Place, London SW1E 5DU

Please check the Validation ta	ab to see if there are any validation queries that need to be answered
Select your local authority's name from this list:	Cheshire West & Chester UA Chesterfield Chichester Chiltern
Authority Name E-code	Chesterfield E1033
Local authority contact name Local authority contact number	Mrs Carolyn Szadura 01246 345495
Local authority fax number Local authority e-mail address	01246 345486 carolyn.szadura@chesterfield.gov.uk
<u> </u>	Ver 1.1
PART 1A: NON-DOMESTIC RATING INCOME COLLECTIBLE RATES 1. Net amount receivable from rate payers after taking account of transitional adjustments, empty property rate, mandatory and discretionary reliefs and accounting adjustments	£ 35,961,059
TRANSITIONAL PROTECTION PAYMENTS 2. Sums due to the authority	0
3. Sums due from the authority	15,898
COST OF COLLECTION (See Note A) 4. Cost of collection formula	166,169
5. Legal costs	0
6. Allowance for cost of collection	166,169
SPECIAL AUTHORITY DEDUCTIONS 7. City of London Offset	0
DISREGARDED AMOUNTS 8. Amounts retained in respect of Enterprise Zones	0
9. Amounts retained in respect of NDD areas	0
 Amounts retained in respect of Renewable Energy Schemes (See Note B) of which: 	0
11. sums retained by billing authority	0
12. sums retained by major precepting authority	0
NON-DOMESTIC RATING INCOME 13. Line 1 plus line 2, minus lines 3 and 6 - 10	35,778,992

NATIONAL NON-DOMESTIC RATES RETURN - NNDR1

2014-15

Please e-mail to: nndr.statistics@communities.gsi.gov.uk by no later than 31 January 2014.
In addition, a certified copy of the form should be returned by no later than 31 January 2014 to
Dennis Herbert, Department for Communities and Local Government, Zone 5/J6 Eland House, Bressenden Place, London SW1E 5DU

All figures should be shown in whole ${\bf \pounds}$

Please check the Validation tab to see if there are any validation queries that need to be answered

Local Authority : Chesterfield							
PART 1B: PAYMENTS							
The payments to be made, during the course of 2014-15 to: i) the Secretary of State in accordance with Regulation 4 of the Non-Domestic Rating (Rates Retention) Regulations 2013; ii) major precepting authorities in accordance with Regulations 5, 6 and 7; and to be iii) transferred by the billing authority from its Collection Fund to its General Fund, are set out below							
	Column 1 Central Government £	Column 2 Chesterfield £	Column 3 Derbyshire County Council £	Column 4 Derbyshire Fire Authority £	Column 5 Total £		
Non-Domestic Rating Income for 2014-15	17,889,496	14,311,597	3,220,109	357,790	35,778,992		
14. Non-domestic rating income from rates retention scheme		14,011,001	0,220,103	307,730	50,110,552		
15. (less) qualifying relief in Enterprise Zones	0						
16 TO	TAL: 17,889,496						
Other Income for 2014-15 17. add: cost of collection allowance		166,169			166,169		
18. add: amounts retained in respect of Enterprise Zones		0			0		
19. add: amounts retained in respect of NDD Area		0			0		
20. add: amounts retained in respect of renewable energy so	chemes	0	0		0		
21. add: qualifying relief in Enterprise Zones		0	0	0	0		
22. add: City of London Offset		0			0		
Estimated Surplus/Deficit on Collection Fund 23. Estimated Surplus/Deficit at end of 2013-14	£ 57,600	£ 46,080	£ 10,368	£ 1,152	£ 115,200		
TOTAL FOR THE YEAR 24. Total amount due to authorities	£ 17,947,096	£ 14,523,846	£ 3,230,477	£ 358,942	£ 36,060,361		

NATIONAL NON-DOMESTIC RATES RETURN - NNDR1


2014-15


Please e-mail to: nndr.statistics@communities.gsi.gov.uk by no later than 31 January 2014.
In addition, a certified copy of the form should be returned by no later than 31 January 2014 to
Dennis Herbert, Department for Communities and Local Government, Zone 5/J6 Eland House, Bressenden Place, London SW1E 5DU


All figures should be shown in whole ${\bf \pounds}$

Please check the Validation tab to see if there are any validation queries that need to be answered

Local Authority : Chesterfield					
PART 1C: SECTION 31 GRANT (See Note C) Estimated sums due from Government via Section 31 grant, to compensate authorities for the co in the 2013 Autumn Statement.	-	•			
	Column 2 Chesterfield	Column 3 Derbyshire County Council	Column 4 Derbyshire Fire Authority	Column 5 Total	
2014-15 Multiplier Cap 25. Cost of 2% cap on 2014-15 small business rates multiplier	£ 153,692	£ 34,184	£ 3,798	£ 191,674	
Small Business Rate Relief 26. Cost to authorities of temporary doubling in 2014-15	512,148	115,233	12,804	640,185	
27. Cost to authorities of maintaining relief on "first" property	0	0	0	0	
"New Empty" Property Relief 28. Cost to authorities of giving relief to newly-built empty property	0	0	0	0	
"Long Term Empty" Property Relief 29. Relief on occupation of "long-term empty" property	11,156	2,510	279	13,945	
Retail Relief 30. Relief provided to retail properties	235,984	53,097	5,900	294,981	
TOTAL FOR THE YEAR 31. Total amount of Section 31 grant due to authorities	£ 912,980	£ 205,024	£ 22,781	£ 1,140,785	
Certificate of Chief Financial Officer / Section 151 Officer					
I confirm that the entries in this form are the best I can make on the information available to me and amounts are calculated in accordance with regulations made under Schedule 7B to the Local Government Act 1988. I also confirm that the authority has acted diligently in relation to the collection of non-domestic rates.					
Name of Chief Financial Officer or Section 151 Officer :					
Signature :					







All figures should be shown in whole £

Please check the Validation tab to see if there are any validation queries that need to be answered

Ver 1.1

Local Authority : Chesterfield				
PART 2: NET RATES PAYABLE	Column 1 BA Area	Column 2 NDD Area	Column 3 Enterprise Zone	Column 4 TOTAL
GROSS RATES PAYABLE (See Note D) 1. Rateable Value at 31/12/2013	(exc. NDD & EZ) £ 88,226,039	£	£	(All BA Area) £ 88,226,039
Small business rating multiplier for 47.1 2014-15 (pence)				
3. Gross rates 2014-15 - (RV x multiplier)	41,554,464	0	0	
4. Estimated growth/decline in gross rates	308,034	0	0	
5. Forecast gross rates payable in 2014-15	41,862,498	0	0	41,862,498
TRANSITIONAL ARRANGEMENTS (See Note E) 6. Revenue foregone because increases in rates have been deferred	31,185	0	0	31,185
7. Additional income received because reductions in rates have been deferred	47,083	0	0	47,083
8. Net cost of transitional arrangements	-15,898	0	0	
9. Changes to net cost of transitional arrangements as a result of estimated growth/decline	0	0	0	
10. Forecast net cost of transitional arrangements	-15,898	0	0	-15,898
TRANSITIONAL PROTECTION PAYMENTS (See Note 11. Sum due to/(from) authority	F) -15,898	0	0	-15,898
MANDATORY RELIEFS (See Note G)				
Small Business Rate Relief 12. Forecast of relief to be provided in 2014-15	2,533,843	0	0	2,533,843
13. of which: relief on existing properties where a 2nd property is occupied	0	0	0	0
14. Additional yield from the small business supplement	796,635	0	0	796,635
15. Net cost of small business rate relief (line 12-line 14)	1,737,208	0	0	1,737,208
Charitable occupation 16. Forecast of relief to be provided in 2014-15	1,298,614	0	0	1,298,614
Community Amateur Sports Clubs (CASCs) 17. Forecast of relief to be provided in 2014-15	20,520	0	0	20,520
Rural rate relief 18. Forecast of relief to be provided in 2014-15	3,229	0	0	3,229
19. Forecast of mandatory reliefs to be provided in 2014-15 (Sum of lines 15 to 18)	3,059,571	0	0	
20. Changes as a result of estimated growth/decline in mandatory relief	0	0	0	
21. Total forecast mandatory reliefs to be provided in 2014-15	3,059,571	0	0	3,059,571

All figures should be shown in whole £

Please check the Validation tab to see if there are any validation queries that need to be answered

Ver 1.1

Local Authority : Chesterfield					
PART 2: NET RATES PAYABLE	Column 1 BA Area	Column 2 NDD Area	Column 3 Enterprise Zone	Column 4 TOTAL	
UNOCCUPIED PROPERTY (See Note H)	(exc. NDD & EZ)			(All BA Area)	
Partially occupied hereditaments 22. Forecast of 'relief' to be provided in 2014-15	0	0	0	0	
Empty premises 23. Forecast of 'relief' to be provided in 2014-15	1,372,617	0	0	1,372,617	
24. Forecast of unoccupied property 'relief' to be provided in 2014-15 (Line 22 + line 23)	1,372,617	0	0		
25. Changes as a result of estimated growth/decline in unoccupied property 'relief'	38,560	0	0		
26. Total forecast unoccupied property 'relief' to be provided in 2014-15	1,411,177	0	0	1,411,177	
DISCRETIONARY RELIEFS (See Note J) Charitable occupation					
27. Forecast of relief to be provided in 2014-15	30,516	0	0	30,516	
Non-profit making bodies 28. Forecast of relief to be provided in 2014-15	21,360	0	0	21,360	
Community Amateur Sports Clubs (CASCs) 29. Forecast of relief to be provided in 2014-15	1,309	0	0	1,309	
Rural shops etc 30. Forecast of relief to be provided in 2014-15	0	0	0	0	
Small rural businesses 31. Forecast of relief to be provided in 2014-15	0	0	0	0	
Other ratepayers 32. Forecast of relief to be provided in 2014-15	0	0	0	0	
33. Forecast of discretionary relief to be provided in 2014-15 (Sum of lines 27 to 32)	53,185	0	0		
34. Changes as a result of estimated growth/decline in discretionary relief	0	0	0		
35. Total forecast discretionary relief to be provided in 2014-15	53,185	0	0	53,185	
36. Relief given to Case A hereditaments 37. Relief given to Case B hereditaments	of which:		of which:		

All figures should be shown in whole £

Please check the Validation tab to see if there are any validation queries that need to be answered

Ver 1.1

Local Authority : Chesterfield						
PART 2: NET RATES PAYABLE	Column 1 BA Area (exc. NDD & EZ)	Column 2 NDD Area	Column 3 Enterprise Zone	Column 4 TOTAL (All BA Area)		
DISCRETIONARY RELIEFS FUNDED THROUGH SECTION "New Empty" properties	TION 31 GRANT (See Note K)					
38. Forecast of relief to be provided in 2014-15	0	0	0	0		
"Long term empty" properties						
39. Forecast of relief to be provided in 2014-15	27,597	0	0	27,597		
Retail relief						
40. Forecast of relief to be provided in 2014-15	583,765	0	0	583,765		
	044.000					
41. Forecast of discretionary reliefs funded through S31 grant to be provided in 2014-15	611,362	0	0			
(Sum of lines 38 to 40)						
42. Changes as a result of estimated growth/decline	0	0	0			
in Section 31 discretionary relief						
42. Total formand of discontinuous valiets founded	611,362	0	0	611,362		
43. Total forecast of discretionary reliefs funded through S31 grant to be provided in 2014-15	611,362	0		611,362		
NET RATES PAYABLE						
NET TO THE STATE OF THE STATE O	£	£	£	£		
44. Forecast of net rates payable by rate payers after taking account of transitional adjustments, unoccupied	36,743,101	0	0	36,743,101		
property relief, mandatory and discretionary reliefs						
	Checked by C	hief Financial Officer:				
	Sheaked by O	mor i mandiai omoei .				

PROVISIONAL NATIONAL NON-DOMESTIC RATES RETURN - NNDR1 2014-15

All figures should be shown in whole £						
Please check the Validation ta	b to see if there are any	validation queries that n	eed to be answered	Ver 1.1		
Local Authority : Chesterfield						
PART 3: COLLECTABLE RATES AND DISREGARDED NET RATES PAYABLE	Column 1 BA Area (exc. NDD & EZ) £	Column 2 NDD Area £	Column 3 Enterprise Zone £	Column 4 TOTAL (All BA Area) £		
Sum payable by rate payers after taking account of transitional adjustments, empty property rate, mandatory and discretionary reliefs	36,743,101	0	0	36,743,101		
(LESS) LOSSES 2. Estimated bad debts in respect of 2014-15 rates payable	367,431	0	0	367,431		
3. Estimated repayments in respect of 2014-15 rates payable	414,611	0	0	414,611		
COLLECTABLE RATES 4. Net Rates payable less losses	35,961,059	0	0	35,961,059		
DISRERGARDED AMOUNTS 5. Renewable Energy	0	0	0	Total Renewable Energy 0		
Transitional Protection Payment Baseline		0	0			
DISREGARDED AMOUNTS 8. Total Disregarded Amounts		£	£	Ĕ 0		
Checked by Chief Financial Officer :						

All figures should be shown in whole ${\mathfrak L}$

Please check the Validation tab to see if there are any validation queries that need to be answered			
Local Authority : Chesterfield			
PART 4: ESTIMATED COLLECTION FUND BALANCE			
OPENING BALANCE 1. Opening Balance (From Collection Fund Statement)	£	£	
CREDITS 2. Total amount credited, or to be credited, to the Collection Fund in 2013-14	36,840,982		
3. Transitional protection payments received, or to be received in 2013-14	189,216		
4. Transfers/payments to the Collection Fund for end-year reconciliations			
5. Transfers/payments into the Collection Fund in 2013-14 in respect of a previous year's deficit	0		
6. Total Credits		37,030,198	
CHARGES 7. Total amount charged, or to be charged, to the Collection fund in 2013-14	2,219,086		
8. Transitional protection payments made, or to be made, in 2013-14	189,216		
9. Payments made, or to be made, to the Secretary of State in respect of the central share in 2013-14	17,170,636		
10. Payments made, or to be made to, major precepting authorities in respect of business rates income in 2013-14	3,434,127		
11. Transfers made, or to be made, to the billing authority's General Fund in respect of business rates income in 2013-14	13,736,508		
12. Transfers made, or to be made, to the billing authority's General Fund; and payments made, or to be made, to a precepting authority in respect of disregarded amounts in 2013-14	165,425		
13. Transfers/payments from the Collection Fund for end-year reconciliations	0		
14. Transfers/payments made from the Collection Fund in 2013-14 in respect of a previous year's surplus	0		
15. Total Charges		36,914,998	
16. Adjustment for 5-Year Spread			
ESTIMATED SURPLUS/(DEFICIT) ON COLLECTION FUND IN RESPECT OF FINANCIAL YEAR 2013-14			
17. Opening balance plus total credits, less total charges, plus adjustment for 5-year spread		£ 115,200	
Checked by Chief Financial Officer :			